


PURE VANS Telephone - 01633-212944 Email - sales@purevans.com

www.purevans.com



Print | Close





NISSAN **NV250 PANEL AND CREW VAN**

INTERIOR

VISIA

SAFETY

- ABS with EBD ESC with Hill Start Assist and Extended Terrain Grip
- Driver airbag
- Alarm
- Deadlocking
- Spare wheel
- Anchorage points in load area
- Remote central locking (2 button key)

EXTERIOR

- Wheel covers
- Nearside panel sliding door
- Daytime running lights (bulb)
- 180° rear panel doors

OPTIONS

• Full steel bulkhead Central console with armrest Closed glove box (not lockable) 12v power socket (front)

COMFORT AND CONVENIENCE

 Remote control door locking Central storage tray & armrest • DAB Radio + Bluetooth & USB Steering wheel radio controls Electric front windows Electric heated door mirrors Manual air-conditioning with pollen filter (only on 115hp)

- Offside panel sliding door (standard on L2)
- Glazed rear doors
- Glazed tailgate (N/A on L2) Glazed pack (glazed side sliding
- doors and rear doors) Swivelling bulkhead & foldable passenger seat

CREW VAN ADD INS

- Movable bulkhead behind the 2nd row
- Two glazed sliding door with opening windows

ACENTA

IN ADDITION TO VISIA

COMFORT AND CONVENIENCE

- Manual air-conditioning Front fog lights
- Reverse parking sensors
- On-board computer
- Height adj. on driver seat
- One-touch front windows
- Rubber mat load compartment
- Electric folding door mirrors

EXTERIOR

Daytime running lights (LED)

INTERIOR

Overhead parcel shelf

OPTIONS

- Offside sliding door (standard on L2) Glazed rear doors
- Glazed tailgate (N/A on L2)
- Glazed pack (glazed side sliding doors and rear doors)
- Swivelling bulkhead & foldable passenger seat
- Rear camera, automatic wipers & automatic headlights

TEKNA

IN ADDITION TO ACENTA

COMFORT AND CONVENIENCE

- Nissan Connect with Sat Nav, Trip Summary, eco-scoring, eco-navigation
- · Android Auto, Multiple-phone connection, Voice Recognition
- Rear View Camera

- Automatic Headlights
- Automatic Wipers

- Painted bumpers Black bezel front lights

INTERIOR

• Leather steering wheel

OPTIONS

- Offside sliding door (standard on L2)
- Glazed rear doors
- Glazed tailgate (N/A on L2)
- Glazed pack (glazed side sliding doors and rear doors)
- Swivelling bulkhead & foldable passenger seat

*Options available at additional cost





- Cruise Control + Speed Limiter

- EXTERIOR
- SAFETY Tyre Pressure Monitoring System

COLOURS



White (QNG) **S**



Red (Z52) **S**



Grey (G25) **S**



Black (BO0) **M**



Brown (ZNB) **M**



Light Blue (B13) **M**




TRIMS



Blended Fabric **PANEL VAN & CREW VAN** (order code "O")

WHEELS



Vegan Leather
PANEL VAN & CREW VAN (Special Orders only)
(order code "S")



Dark Grey (KNG) **M**

S: Solid Paint M: Metallic Paint



Silver Grey (KQA) M





15" Steel wheels with full wheel covers **PANEL VAN & CREW VAN**



15" Alloy wheels PANEL VAN & CREW VAN (Option) (order code "ALW15")







NV250 PANEL AND CREW TECHNICAL SPECIFICATION

Body			Van	
Derivative			L1	L2
				2
Seats			2	2
OVERALL DIMENSIONS				
Length		mm	4,282	4,666
Wheelbase		mm	2,697	3,081
Width (with mirrors)		mm	2,138	2,138
Width (without mirrors)		mm	1,829	1,829
Height	Unladen (max)	mm	1,844	1,836
	Unladen (min)	mm	1,805	1,810
Height on hinged doors	Min	mm	1,872	1,893
	Max	mm	1,934	1,920
Threshold unloaded	Min	mm	558	575
	Max	mm	609	601
Overhang	Front	mm	875	875
	Rear	mm	710	710
Track	Front	mm	1,521	1,521
	Rear	mm	1,534	1,533
Ground Clearance	Unladen	mm	172	172
CARGO / LUGGAGE AREA D	IMENSIONS		atte d	
Maximum Length		mm	1,731	2,115
Max loading internal length (with full bulkhead)		mm	1,476	1,862
Max loading internal length (with passenger seat fully folded)		mm	2,502	2,886
Maximum Width between the Wheelarches		mm	1,218	1,218
Maximum Height		mm	1,251	1,252
Cargo Volume Max		m ³	3.0	4.0
With Swivelling Bulkhead and Passenger Seat fully folded		m ³	3.5	4.6
CHASSIS	-			
Braking System			Front/rear disks	Front/rear disks
Wheel Size			15"	15"
Tyre Size			195.0	195.0
Min. Turning Circle (Kerb to Kerb)		m	10.7	11.9
WEIGHTS			80 dCi / 95 dCi / 115 dCi	95 dCi / 115 dCi
Gross Vehicle Weight		Kg	1980	2200
Kerb Weight	Min	Kg	1309/1309/1320	1406/1418
Maximum Payload		Kg	671/671/660	794/782
Gross Axle Weight	Front	Kg	1080	1125
	Rear	Kg	1070	1240
Towing Capacity	Braked	Kg	1050	1050
	Unbraked	Kg	690/695	740/745
Gross Train Weight	Braked	Kg	3030	3250

MODEL					
Emissions Class			Euro 6d-TEMP		
ENGINE			80 dCi	95 dCi	115 dCi
No. of Cylinders/ Valves per Cylinder			4 / 2		
Engine Capacity		cm ³	1461		
Bore x Stroke		mm	76 x 80.5		
Maximum Engine Power		PS(KW)@rpm	80 (59) @ 3,750	95 (70) @ 3,750	115 (85) @ 3,750
Maximum Torque		Nm@rpm	210 @ 1,750	230 @ 1,750	260 @ 1,750
Fuel type			diesel		
Fuel Supply			Common Rail Direct Injection		
DRIVETRAIN					
Gearbox		Туре	6 Speed Manual		
Gearbox Performance		1st*	4.6		
		2nd*	8.8		
		3rd*	14.0		
		4th*	20.4		
		5th*	26.2		
		6th*	30.6		
*Speed (MPH) per 1,000rpm		Rev	4.6		
Final Drive Ratio			4.214		
Driven Wheels			Front		
FUEL CONSUMPTION & EMISS	IONS				
Fuel tank capacity		Litres	60		
AdBlue tank capacity		Litres	17.4		
Fuel consumption (NEDC-BT)	Urban Cycle	MPG	58.9 (L1)	58.9 (L1) / 55.4 (L2)	54.3 (L1) / 53.3 (L2)
	Extra Urban	MPG	65.7 (L1)	67.3 (L1) / 64.2 (L2)	65.7 (L1) / 64.2 (L2
	Combined	MPG	62.8 (L1)	62.8 (L1) / 60.1 (L2)	61.4 (L1) / 58.9 (L2)
C0 ₂ Emissions (NEDC-BT)	Combined	g/km	118 (L1)	117 (L1) / 122 (L2)	122 (L1) / 125 (L2
PERFORMANCE					
Maximum Speed		mph	95	101	108
WARRANTY					
			5 year / 100,000 miles		
SERVICE					
				2 years / 25,000 miles	

* According to Directive 80/1268/CEE CEE; Last amendment 2004/3/CE
** Official fuel consumption figures are produced for comparability purposes; only compare figures with vehicles tested to the same technical procedures. Actual real-world driving results
may vary depending on factors such as weather conditions, driving styles, vehicle load or any accessories fitted after registration. WLTP is a new test used for fuel consumption and CO₂
figures, however the CO₂ and fuel consumption figures are based on the outgoing NEDC test cycle which have been back-translated from WLTP to NEDC.









Print | Close





NISSAN LCV 5 YEAR MANUFACTURER WARRANTY

Nissan now offers a standard 5-Year / 100,000 miles Pan-European Manufacturer Warranty for its LCV range.*



5 Year or 100,000 miles bumper-to-bumper protection
5-Year NISSAN Genuine Parts & Accessories Warranty
5-Year Roadside Assistance
Fully transferable

And with service intervals at 2 Years or 25,000 miles on the NV250, you'll not only have 5 years of peace of mind but also low running costs into the bargain.



AT NISSAN, YOU BRING OUT THE BEST IN US.

You spark our imagination. You provoke our ingenuity. You inspire us to change the rules and innovate. And at Nissan, innovation is not just about additions and extensions; it's about crossing the line to reinvent the status quo. It's about developing unexpected solutions to satisfy your wildest and most pragmatic desires. At Nissan, we design vehicles, accessories and services that break the mould - making the practical exciting and the exciting practical to offer you a more exhilarating driving experience everyday.

*5 Year/100,000 miles (whatever comes first) Manufacturer Warranty for the LCV range (with the exception of e-NV200: 8 Year/100,000 miles Lithium-Ion battery state of health guarantee, 5 Year/60,000 miles Manufacturer Warranty for the EV system parts and 3 Year/60,000 miles for the rest of the vehicle). Unlimited mileage for Paintwork, Nissan Genuine Parts & Accessories, Roadside Assistance & Corrosion Warranties. For more details, please refer to Nissan Warranty Booklet.

CUSTOMER SERVICES



SPECIALISED LCV NETWORK

NISSAN provides a specialised network of LCV dealerships to support your specific commercial vehicle requirements:

- Pan-European coverage
- Dedicated LCV Sales & After Sales staff
- Competitive financing solutions
- Tailor made conversion offers
- Competitive extended warranty offers to go even beyond NISSAN LCV 5 Year Warranty.
- Test drive your choice



AFTERSALES SERVICES

If your car breaks down, it's inconvenient. If your van breaks down, it's a serious blow to your business. Even time allowed for servicing is downtime, when your van isn't earning its keep. At Nissan, we understand these hard business facts. So we do the best to ensure that your van stays where it belongs – working for you, on the road.



NISSAN SERVICE CONTRACTS

Together, you and your Nissan dealer can establish a Nissan Service Contract which provides Service and Maintenance cover for the mileage and period that suits your business best. Giving you true peace of mind, this Contract will ensure that your NV250 is cared for by dedicated Nissan technicians.

5 YEAR ROADSIDE ASSISTANCE

• Pan-European coverage for breakdowns, accidents, non-warrantable incidents (such as flat tyres, lost keys, wrong fuel...)

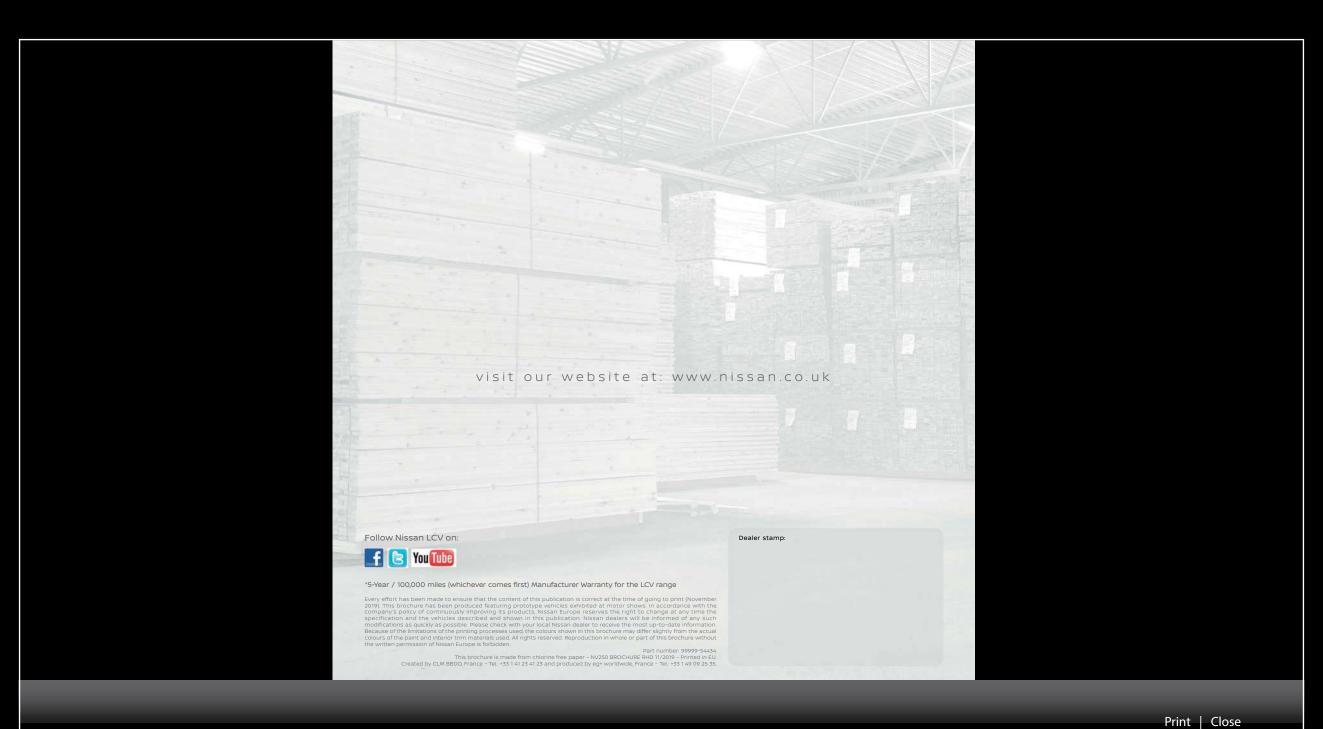
- 24/7, 365 daysEmergency Call Centre
- Prompt roadside assistance


If this is not possible and your vehicle is still immobilised after a few hours, we will make sure you are provided with a courtesy vehicle as soon as possible or if necessary, overnight accommodation and travel to your onward destination or back to your base. We will also recover your immobilised vehicle.

Print | Close




















PURE VANS Telephone - 01633-212944 Email - sales@purevans.com

www.purevans.com