





# **PURE VANS**

Telephone: 01633-212944 Email: sales@purevans.com

www.purevans.com





NEW CITROËN **BERLINGO VAN** 















During the 90s Le Tone had

a major hit, "Joli Dragon", and devoted himself to music for 15 years before progressively moving towards illustrative art. Since 2011 his creations have been exhibited in famous places such as the Pompidou centre. An admirer of artists who know how to make the best use of colour, Le Tone confesses to having a weakness for black and white, which he uses to tell simple stories by using felt pen drawings in notebooks.

1951

Innovative, light, tough and economical, the 2CV Mini-van has always been a much-loved classic. Between 1951 and 1978 over 1.2 million were made, and they remain highly collectable today.



2016

20 years after the first Dispatch, Citroën created an all-new model for today's professionals. True to the spirit of practical innovation, it brings advances such as the Moduwork® system, hands-free sliding side doors and an XS Compact version. A range of useful technology includes the 7" touch screen and numerous driver aids.

CITROËN Vigins



Discover the models that make up Citroën's extraordinary history, from 1919 to the present day.



Citroën revolutionises the automotive landscape with the Traction Avant. The famous name relates to its ground breaking front wheel drive engineering.



1939

Citroën launches the 'TUB', a supremely practical modern design with a sliding side door: its successor is the famous Type H, above, launched in 1948.



1948

The much-loved 2CV is created as a "safe and economical vehicle. able to carry 4 people on-board and 50 kg of luggage". More than 5 million are made.



1955

Unveiled to a stunned public at the It's a golden age for light and agile 1955 Paris Motor Show, the DS vehicles like the Ami 6. Dvane takes futuristic design to new and Mehari, a unique design for heights. Its stunning aerodynamic all roads and multi-purpose use. shape, created by Flaminio Bertone, earns it the nickname 'flying saucer'.



1968



2017

returning to WRC in 2017.

Winners of the Manufacturers' Rally Raid World Cup from 1993 to 1997: Rally Raid World Cup Drivers' Champion five times in a row; eight Manufacturers' Champion titles in WRC plus three in WTCC... Citroën has continued to demonstrate exceptional sports pedigree upon







# A CITROËN VAN FOR EVERYONE

From the busy city centre to the open road, every trip will be comfortable and stress-free. Citroën design and engineering keeps it that way.



CITROËN DISPATCH



CITROËN RELAY





4 RANGE 5

# NEW CITROËN **BERLINGO VAN IN 10 KEY STRENGTHS**

#### To watch information films about the New Citroën Berlingo Van, simply scan this code with your smartphone.

#### CREW **VAN**

Room for up to 5.

PAGES 22-23

# SURROUND REAR VISION TECHNOLOGY

Safe clear views all round.

PAGES 34-35

# 4 CONNECTIVITY **SYSTEMS**

Keep in touch with customers and colleagues.

PAGES 36-37

# 20 DRIVER **ASSISTANCE SYSTEMS**

Including Grip Control with Hill Descent Assist. PAGES 40-43

# EFFICIENT ENGINES

Plus the new EAT8 automatic gearbox.

PAGES 44-45

# TOUGH CONTEMPORARY DESIGN

With large windscreen and robust front. PAGES 10-11

#### **DRIVER & WORKER**

2 new versions tailored to your trade.

PAGES 12-13

#### 2 LENGTHS

Available in 4.40m M version and the 4.75m XL.

PAGES 14-15

# UP TO 4.4M<sup>3</sup> OF LOAD SPACE

From 3.30m<sup>3</sup> on M models to 4.40m<sup>3</sup> on the XL.

PAGES 18-19

#### **EXTENSO**® CAB

The adaptable mobile office. **PAGES 20-21** 





P. 24 – CITROËN ADVANCED COMFORT®

P. 32 – TECHNOLOGY

P. 48 – EQUIPMENT

To watch information films about the New Citroën Berlingo Van, simply scan this code with your smartphone.

# CONTEMPORARY AND DYNAMIC DESIGN From its chunky, high set front end and large forward-set windscreen, New Citroën Berlingo Van is unmistakable. Clearly sharing design cues with Citroën's legendary commercial vehicle range, it has attitude and presence. In both lengths, the profile features flowing lines and surfaces that are strong, but never aggressive. Wide sliding doors and vertical rear lamps provide clear hints of its ingenious practicality and hard working character.

T CONTRACTOR AND A









For ultimate practicality, New Citroën Berlingo Van is available in two body lengths. The standard M version is 4.40 m long, while the extra roomy XL is 4.75 m long. Simply choose the model that fits your working challenges.








# EASY ACCESS SLIDING SIDE DOORS

You can choose one or two wide sliding side doors on New Citroën Berlingo Van. Both versions make loading and unloading much easier, wherever you're parked. Each sliding side door is 675 mm wide and 1072 mm high to accommodate really large packages.

# **CARRY UP TO 1000KG**

New Citroën Berlingo Van offers between 3.30m³ and 4.40m³ (with Extenso® cab), depending on whether you choose the M or XL version. Maximum payload ranges from 650kg to 1000kg. At the rear, 60/40 split rear doors open to a full 180°, and the width between rear wheel arches ensures that you can carry up to 2 Euro pallets. As an intelligent option, you can specify the Overload Indicator, which warns you if the payload has been exceeded.



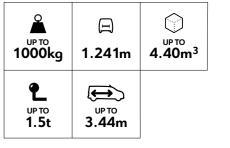




# DESIGNED TO MAKE YOUR DAY EASIER

Long objects are no problem, thanks to the opening load flap behind the side passenger seat in Extenso® cab versions.

For ultimate versatility, New Citroën Berlingo Van can be fitted with the Loading Pack, which includes enhanced LED lighting, 12V socket, and 4 extra load securing rings half way up the load space, complementing the 6 rings already fitted to the floor as standard. Safe, secure loads are assured.

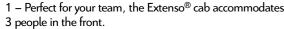


# **EXTENSO**® **CAB**

#### 3 SEATS PLUS FLEXIBILITY

The modular Extenso® cab adapts to your needs as they change. The side passenger seat can be fully retracted to accommodate objects up to 3.09m long in the M version, and 3.44m in XL.





- 2 A folding central seat back creates your mobile office, complete with pivoting writing table.
- 3 Fold the side passenger seat down and you'll find an additional space that's ideal for transporting fragile loads. This also increases load volume to 3.80m³ in M models, and  $4.40m^3$  in XL versions.

The Extenso® cab has yet another clever solution, a storage space that can be securely padlocked under the central seat.













## NEW BERLINGO CREW VAN COMFORT FOR 5

When you're working as a team, the modular, spacious Crew Van is a perfect fit.



- 1 Available in XL size, the 2nd row of seats provide class leading comfort and legroom.
- 2 Crew Van can accommodate really long loads when you retract the 2nd row side seat and front passenger seat.
- 3 The load space is really flexible. You can fold flat the 2nd row seats and slide the mesh bulkhead forward to the back of the front seats. An access flap in the bulkhead allows a maximum load length with the front passenger seat folded flat.

\* Glazed doors are optional and may change the tax status of the vehicle. Please check with your local HM Revenue & Customs office for further details.



# INNER CALM



























# New Citroën Berlingo Van is fitted with plenty of soundproofing, so it's an exceptionally quiet place to be.

# RELAX AT WORK

Spend time in New Citroën Berlingo Van and you'll quickly appreciate its relaxed, comfortable ride on all surfaces. A high driving position, refined suspension and a well insulated interior all contribute. Inside, carefully designed, generously sized seats make a difference too, offering height and lumbar adjustment.









# THE MOBILE OFFICE\*

Inside New Citroën Berlingo Van you'll find a ready-made everyday work space. Your mobile office can include an optional 220v socket for charging your computer, plus a secure Top Box for storing it. You can charge your smartphone wirelessly, and there are two USB ports plus a further two 12V sockets.

In the Extenso<sup>®</sup> cab, working on the move is easier still, thanks to the pivoting writing table, which you can use simply by folding the central seat back.

\* Dependent on version.



# STORAGE SOLUTIONS ALL ROUND\*

New Citroën Berlingo Van is practical by nature and designed to make working life simpler. In the front there are plenty of clever storage spaces for your day-to-day things, both big and small. There's a really useful storage box under the driver's seat, the Top Box with room for a 15" laptop, a lower storage compartment, an overhead storage unit, large door pockets and cup holders too. In all, there are 113 l of easily reached storage space.









<sup>\*</sup> Dependent on version.

# USEFUL TECHNOLOGY ON YOUR TEAM

With 20 driving aids and 4 connectivity systems, New Citroën Berlingo Van leads its class for practical, advanced technology. Whatever your day holds, your vehicle will make it simpler, more relaxed and safer.



# A FIRST: SURROUND REAR **VISION TECHNOLOGY**

Transforming visibility as you drive and during manoeuvres, the Surround Rear Vision system is an innovation you'll appreciate every day. With a 5" colour screen placed in the rear view mirror location, the system uses two cameras to give you three different views of your immediate surroundings, in real time.

- 1 A full and clear view of your surroundings behind the vehicle whilst driving.
- 2 Images of the passenger side surroundings, to eliminate the blind spot on your left hand side.
- 3 The reversing camera, to see the area behind you whilst manoeuvring in reverse gear.









# CONNECTED NAVIGATION

Citroën Connect Nav is a 3D connected navigation system with all the features that matter. It brings you voice recognition control of Navigation, Telephone and Media functions, so you can keep your eyes on the road at every moment. You also benefit from connected services such as TomTom Traffic for real time traffic information. This brings you details of service stations, car parks and weather conditions.

#### MIRROR SCREEN

Get the most from your compatible smartphone apps through the 8'' touch screen with Apple CarPlay<sup>TM</sup> and Android Auto functionality.









# FAILSAFE GRIP FOR TOTAL CONTROL

Standard equipment on the Worker version, Grip Control with Hill Descent Assist minimises slip and keeps you in control on steep slopes. 30 mm more ground clearance, a protective plate under the engine and larger wheels with Mud & Snow tyres complete a confidence inspiring package.

# ON COURSE, WITH TRAILER STABILITY CONTROL

A function of the ESP system on vehicles fitted with a tow bar, Trailer Stability Control detects swaying of the trailer and uses the brakes to safely restore balance.

# **20 DRIVER ASSISTANCE SYSTEMS**



















#### SURROUND **REAR VISION**

Using two cameras and a 5" colour screen located in place of the rear view mirror. this system brings you a range of real time images. These include the area around the rear of your vehicle, the 'blind spot' around the passenger side and a reversing camera function.



#### **COLOUR HEAD UP DISPLAY**

This safety innovation allows you to keep your eyes on the road whilst viewing key driving information. Using a special transparent screen, it projects current and recommended speed, speed limiter setting, navigation instructions and distance alert into your field of vision.



#### **ADAPTIVE CRUISE CONTROL**

Using a camera, Active Cruise Control detects the vehicle in front and automatically maintains a safe distance, selected in advance by the driver. The Stop function, available with the EAT8 gearbox will also stop your vehicle completely.



#### **ACTIVE LANE DEPARTURE** WARNING

The system uses a camera to detect the accidental crossing of road markings when the indicator has not been activated. It then helps gently steer the vehicle back into your lane.





#### **EXTENDED** TRAFFIC SIGN **RECOGNITION AND RECOMMENDATION**

This innovation uses a camera to detect signs, so that you can adjust your cruise control or speed limiter to match legal and safe limits. It also detects Stop, One Way and No Overtaking signs.



#### DISTANCE **ALERT**

If there's a risk of collision with the vehicle in front, or a pedestrian is detected in your lane, Distance Alert sends you visual and audible warnings.



#### **ACTIVE SAFETY BRAKE**

This safety feature minimises the risk of collisions. Working from 3mph, it detects fixed and moving obstacles and pedestrians. If a collision risk is detected, Active Safety Brake sends an alert to the driver. If they don't react, the system brakes automatically.



#### COFFEE **BREAK ALERT**

When you've been driving continuously for 2 hours at 40mph or more, this system lets you know that it's time to take a break, with an audible warning.



#### **DRIVER ATTENTION ALERT**

Analysing changes in direction relative to road markings, Driver Attention Alert senses driver alertness and sends a warning when necessary. It's a particularly useful safety feature on roads where the speed limit is over 40mph.



#### **BLIND SPOT** MONITORING **SYSTEM**

Ideal when you're travelling on motorways, this monitoring system alerts you to vehicles in your blind spots, using a bright orange LED in the corner of both door mirrors.

# 20 DRIVER **ASSISTANCE SYSTEMS**



















#### **GRIP CONTROL WITH HILL DESCENT ASSIST**

Here's a traction control system that optimises front wheel grip for all kinds of road surfaces. The dashboardmounted dial allows you to select one of 5 modes: Standard, Snow, Sand, Mud and ESP OFF. Additionally, Hill Descent Assist holds your vehicle at a safe speed on steep slopes. You can activate it from a button on the centre console and it works while moving forward and in reverse.



#### **TRAILER STABILITY CONTROL**

On vehicles fitted with a tow bar, Trailer Stability Control works with the ESP to stabilise your trailer if any swaying is detected.



Now you can lock, unlock and start up without having to get your key out. The vehicle recognises you as you approach.



#### **AUTOMATIC ELECTRONIC PARKING BRAKE**

The Electric Parking Brake works automatically when the engine is switched off and releases when you move away. It can be used manually using the control paddle.



#### HILL **START ASSIST**

Designed to prevent you from rolling back when releasing the brake pedal on steep slopes, Hill Start Assist works on gradients over 3%. The system holds your vehicle for about 2 seconds, so you can move smoothly from brake pedal to accelerator.

# $( oldsymbol{ au})$

#### INTELLIGENT **BEAM HEADLIGHTS**

Seamlessly switching between main and dipped beam when other vehicles are detected, this feature makes safe night driving more relaxing.

**AUTO** 



#### CORNERING LIGHT FUNCTION

By providing additional light beams on the inside of bends, Cornering Light Function increases visibility and safety on corners and at junctions.



#### **REVERSING CAMERA**

Everyday parking manoeuvres are transformed, with clear visual assistance. The moment you select reverse, the 8" touch screen displays the view behind you, complete with visual guides.



#### FRONT, REAR AND SIDE PARKING **SENSORS**

This all-round system informs you about obstacles using visual markers on the 8" capacitive touch screen and an audible alert.



#### **OVERLOAD INDICATOR**

An exclusive innovation, the Overload Indicator warns you if your vehicle's payload is exceeded.

# DYNAMIC, ADVANCED ENGINES

New Citroën Berlingo Van is available with a cutting edge choice of PureTech\* petrol and Blue HDi diesel engines. Efficient and more economical than ever, they're flexible, refined and perfect for the demands of urban trips and longer journeys. Specific engine options also benefit from the latest generation EAT8 automatic gearbox, with 8 speeds and steering wheel mounted paddle shift. It's an advance that brings real driving pleasure wherever you go.

\*Available from 2019.



Details on citroen.co.uk





#### **BODY COLOURS**



POLAR WHITE (F)



CUMULUS GREY (M)



PASSION RED (F)



PLATINUM GREY (M)



BLACK (F)



DEEP BLUE (M)

#### **INTERIOR AMBIANCE**



**CURITIBA GREY** 

## WHEELS



15 INCH AND 16 INCH STEEL WHEEL



15 INCH TWIN WHEEL TRIM



16 INCH TWIRL WHEEL TRIM

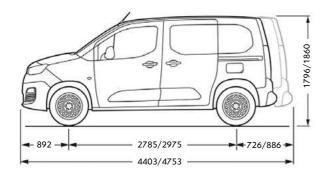


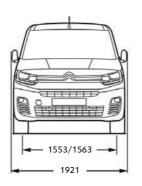
16 INCH STARLIT ALLOY WHEEL

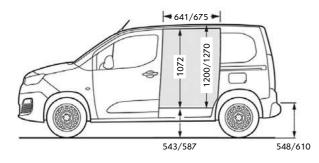
(F): Flat - (M): Metallic.

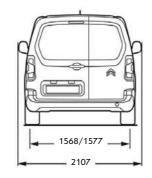
All equipment described in this brochure represents the technology of New Citroën Berlingo Van. This brochure is based on an international version therefore some images might not be representative of models sold in the UK. To know in detail equipment that is available as standard or optional, please refer to the Product Specifications brochure or visit citroen.co.uk

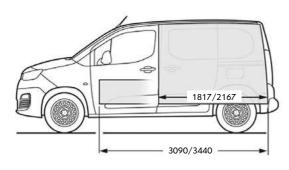
#### **DIMENSIONS**

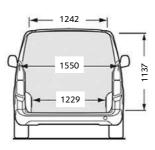












Measurements in millimetres.

With the added reassurance of a warranty, routine servicing and maintenance, as well as 24-hour roadside assistance, you are protected.

#### CITROËN WARRANTY

Every new Citroën van has the benefit of a 3 year\* warranty package, plus a 5 year anti-perforation\*\* warranty and a 2 year paint warranty.

#### • CITROËN ASSISTANCE

In response to a free telephone call in the UK, Citroën Assistance brings rapid expert roadside assistance to you in an emergency. It comes free of charge for a full year and operates 24 hours a day in all parts of the UK and Europe. Services include nationwide recovery for both van and passengers, a home call service, replacement vehicle, hotel accommodation and vehicle storage if required. Please note, Citroën Assistance only applies to incidents covered by the new vehicle warranty, and excludes non-vehicle faults, such as running out of fuel, mis-fuelling, loss of keys, lock-ins, road traffic accidents and punctures/wheel changes. For more details please contact Citroën at http://citroen-uk-en.custhelp.com

100,000 miles for vans. \*\* Against all internal to external perforation to bodywork or underbody

#### • CITROËN MAINTENANCE

From roadside assistance to replacing wear and tear parts or regular servicing, with Citroën Maintenance you have total peace of mind. For a one-off fee or low monthly payment, our experienced engineers will take care of your Citroën, whatever happens. To find out more, contact your Citroën Dealer or Citroën Authorised Repairer.

#### CITROËN SERVICING

Available up to 1 year from your vehicle's registration date, but before its first chargeable service, a Citroën Servicing Package enables you to pay in advance for your vehicle's servicing needs for 3 years/35,000 miles. For further information, please contact your Citroën Dealer.

#### CITROËN MOT TEST

Once your vehicle is three years old, it requires an annual MOT Test. This is a legal requirement to check that it meets road safety and environmental standards. Our nationwide network of Citroën Authorised Repairers know your Citroën best, so if your vehicle's MOT Test is due, why not contact your local Citroën dealer? You can be confident that your vehicle will be looked after by one of our expert trained Citroën Technicians, nominated by DVSA as accredited MOT Testers. Plus, whilst your vehicle is with us, we'll carry out a free outstanding manufacturer diagnostic test, check for any new technical updates and carry them out for free - that's the advantage of getting your test done by the people who really know your Citroën.

#### inspired **BY YOU**

CONTRACT

WARRANTY

#### DOWNLOAD THE MYCITROËN APP

on your smartphone and benefit from information and services personalised to your Citroën vehicle.





#### DOWNLOAD THE MYCITROËN APP

get all the vital information at your fingertips. Scan features and components and access details of the exact New Citroën that you're interested in.

CITROEN prefers TOTAL - Note: Images and specification descriptions are dependent on trim level and options specified. Every endeavour has been made to ensure that the information and details contained in this brochure were accurate at the time of going to press. However the company reserves the right, whilst preserving the essential characteristics of the models described, to introduce at any time modifications, changes of details, equipment or accessories. Every effort will be made to bring this brochure up to date, but in order to avoid any misunderstanding please consult your Dealer. For full details of Citroen Care of Citroen

51 50 **EQUIPMENT** 





# NEW CITROËN BERLINGO VAN

PRICES, EQUIPMENT AND TECHNICAL SPECIFICATION
September 2018

**MY19** 

#### **ENTERPRISE**

#### Comfort & Convenience

Air conditioning

Rear parking sensors

Cruise control with variable speed limiter

#### Safety & Security

Automatic electronic parking brake

One touch electric windows with heated & electric folding mirrors

Tyre pressure monitor

#### Seating

Driver's seat with height, lumbar, rake and reach adjustment EXTENSO® modular folding passenger bench seat with pivoting writing table and load-through bulkhead

#### Technology & Entertainment

DAB radio with steering mounted controls, 2 USB ports and 8" colour touchscreen offering Apple CarPlay, Android Auto & Mirrorlink

#### Interior Features

Hard plastic floor protection in load area

#### Exterior Features

15 inch 'Twin' full wheel trims (650 versions) 16 inch 'Twirl' full wheel trims (1000 and 950 versions)

#### Lighting and Visibility

Front fog lights with cornering function

#### Safety & Security

ESC with Hill Start Assist, ABS braking including EBA and EBFD Automatic activation of hazard lights on major deceleration Remote central locking with deadlocks and separate locking for cab Full bulkhead Driver's airbag

Electric front windows

Electrically adjustable door mirrors

Driver's seat with rake and reach adjustment Individual passenger seat

#### Comfort & Convenience

Full size steel spare wheel

#### Lighting and Visibility

Automatic headlights Daytime Running Lights

#### Technology & Entertainment

DAB Radio, Bluetooth, USB and audio jack Citroën Connect Box with Emergency & Assitance system

#### **Exterior Features**

Unglazed asymmetric rear doors, opening to 180 degrees Nearside sliding side door (L1 models only) Twin sliding side doors (L2 models only)

#### Interior Features

12 volt socket in dashboard 6 tie-down hooks in load area Overhead storage shelf

Safety & Security

Grip control with hill descent control Underbody protection Overload indicator

#### Seating

Driver's seat with armrest. Height, lumbar, rake and reach adjustable EXTENSO® modular folding passenger bench seat with pivoting writing table and load-through bulkhead

Front fog lights with cornering function

#### Technology & Entertainment

Citroën Connect Navigation with DAB radio, multi-function steering wheel and voice recognition

#### Surround Rear Vision:

Front & rear parking sensors Passenger side and rear cameras providing tri-function rear and nearside visibility via 5" screen

#### WORKER

DRIVER

In addition to Enterprise

Comfort & Convenience

Comfort drivers seat

Lighting and Visibility

**Exterior Features** 

Automatic windscreen wipers

16 inch 'Starlit' allov wheels

door handles and mirrors

Citroën Advanced Comfort®:

ln addition to X but unique to Worker and not carried through range

Additional acoustic insulation providing benchmark cabin refinement

Body colour rear bumper, side rubbing strips, exterior

Automatic electronic parking brake Tyre pressume monitor

#### Lighting and Visibility

#### Technology & Entertainment

220v socket

#### **Exterior Features**

16 inch steel wheels with Michelin Latitude Tour Mud & Snow tyres Increased ground clearance (+30mm)

#### Interior Features

4 mid-height load securing rings LED lighting to load area









| Body Style & Trim Level | Length | Version   | НР  | Insurance<br>Group | Load<br>Length<br>(mm)* | Maximum<br>Indicative<br>Payload<br>(kg) |     | Gross Vehicle<br>Weight (kg) | CO <sub>2</sub><br>g/km | LCDV Code        | Basic<br>M.R.R.P. | V.A.T. | Total<br>M.R.R.P. | On The Road<br>M.R.R.P. |
|-------------------------|--------|---|-----|--------------------|-------------------------|--|-----|------------------------------|-------------------------|------------------|-------------------|--------|-------------------|-------------------------|
| Panel Van X             | М      | Berlingo Van BlueHDi 75 manual 650 X                        | 75  | TBC                | 1817                    | 667                                      | 3.3 | 1970                         | 114                     | 2CK91AEKM5T0A010 | £15,825           | £3,165 | £18,990           | £19,970                 |
|                         | XL     | Berlingo Van BlueHDi 100 S&S manual 950 X                   | 99  | TBC                | 2167                    | 955                                      | 3.8 | 2350                         | 112                     | 2CK95CEKEJT0A010 | £17,800           | £3,560 | £21,360           | £22,340                 |
| Panel Van Worker        | М      | Berlingo Van BlueHDi 75 manual 1000 Worker                  | 75  | TBC                | 1817                    | 1030                                     | 3.3 | 2350                         | 114                     | 2CK91CKKM5T0A010 | £17,075           | £3,415 | £20,490           | £21,470                 |
|                         | М      | Berlingo Van BlueHDi 100 S&S manual 1000 Worker             | 99  | TBC                | 1817                    | 1050                                     | 3.3 | 2370                         | 111                     | 2CK91CKKEJT0A010 | £17,800           | £3,560 | £21,360           | £22,340                 |
|                         | XL     | Berlingo Van BlueHDi 100 S&S manual 950 Worker              | 99  | TBC                | 2167                    | 940                                      | 3.8 | 2370                         | 119                     | 2CK95CKKEJT0A010 | £18,700           | £3,740 | £22,440           | £23,420                 |
| Panel Van Enterprise    | М      | Berlingo Van BlueHDi 75 manual 650 Enterprise               | 75  | TBC                | 1817                    | 681                                      | 3.3 | 2000                         | 114                     | 2CK91ANKM5T0A010 | £17,425           | £3,485 | £20,910           | £21,890                 |
|                         | М      | Berlingo Van BlueHDi 100 S&S manual 1000 Enterprise         | 99  | TBC                | 1817                    | 1050                                     | 3.3 | 2370                         | 109                     | 2CK91CNKEJT0A010 | £18,500           | £3,700 | £22,200           | £23,180                 |
|                         | М      | Berlingo Van BlueHDi 130 S&S 6-speed manual 1000 Enterprise | 131 | TBC                | 1817                    | 1001                                     | 3.3 | 2390                         | 116                     | 2CK91CNMAKT0A010 | £19,450           | £3,890 | £23,340           | £24,320                 |
|                         | М      | Berlingo Van BlueHDi 130 S&S EAT8 Auto 1000 Enterprise      | 131 | TBC                | 1817                    | 1000                                     | 3.3 | 2380                         | 113                     | 2CK91CNMA1T0A010 | £20,600           | £4,120 | £24,720           | £25,700                 |
|                         | XL     | Berlingo Van BlueHDi 100 S&S manual 950 Enterprise          | 99  | TBC                | 2167                    | 954                                      | 3.8 | 2370                         | 112                     | 2CK95CNKEJT0A010 | £19,400           | £3,880 | £23,280           | £24,260                 |
|                         | XL     | Berlingo Van BlueHDi 130 S&S 6-speed manual 950 Enterprise  | 131 | TBC                | 2167                    | 970                                      | 3.8 | 2400                         | 116                     | 2CK95CNMAKT0A010 | £20,350           | £4,070 | £24,420           | £25,400                 |
| Panel Van Driver        | М      | Berlingo Van BlueHDi 100 S&S manual 1000 Driver             | 99  | TBC                | 1817                    | 1050                                     | 3.3 | 2370                         | 109                     | 2CK91CJKEJT0A010 | £19,970           | £3,994 | £23,964           | £24,944                 |
|                         | М      | Berlingo Van BlueHDi 130 S&S 6-speed manual 1000 Driver     | 131 | TBC                | 1817                    | 1001                                     | 3.3 | 2390                         | 116                     | 2CK91CJMAKT0A010 | £20,920           | £4,184 | £25,104           | £26,084                 |
|                         | М      | Berlingo Van BlueHDi 130 S&S EAT8 Auto 1000 Driver          | 131 | TBC                | 1817                    | 1000                                     | 3.3 | 2380                         | 113                     | 2CK91CJMA1T0A010 | £22,070           | £4,414 | £26,484           | £27,464                 |
|                         | XL     | Berlingo Van BlueHDi 130 S&S 6-speed manual 950 Driver      | 131 | TBC                | 2167                    | 970                                      | 3.8 | 2400                         | 116                     | 2CK95CJMAKT0A010 | £21,820           | £4,364 | £26,184           | £27,164                 |
|                         | XL     | Berlingo Van BlueHDi 130 S&S EAT8 Auto 950 Driver           | 131 | ТВС                | 2167                    | 940                                      | 3.8 | 2370                         | 113                     | 2CK95CJMA1T0A010 | £22,970           | £4,594 | £27,564           | £28,544                 |

<sup>\*</sup> Worker, Enterprise and Driver versions benefit from the EXTENSO® seat which provides an additional load length of 1273mm and increases the load volume by 0.6m³



#### 3.1 CHOOSE YOUR PAINT COLOUR & UPHOLSTERY

| All versions |              |                  |              |               |           |  |  |  |
|--------------|--------------|------------------|--------------|---------------|-----------|--|--|--|
|              | Flat colours | Metallic colours |              |               |           |  |  |  |
| Polar White  | Passion Red  | Black            | Cumulus Grey | Platinum Grey | Deep Blue |  |  |  |
| POWP         | POX9         | POXY             | M0F4         | MOVL          | M0JG      |  |  |  |
| •            | 0            | 0                | 0            | 0             | 0         |  |  |  |

| £200 + VAT | £350 + VAT |
|------------|------------|
|            |            |

- Standard
- O Cost option



POLAR WHITE (F) PASSION RED (F) BLACK (F)



CUMULUS GREY (M) PLATINUM GREY (M) DEEP BLUE (M)

#### 3.2 TRIMS

# All versions Seat trim Curitiba Grey (OAFY)





**CURITIBA GREY** 

#### 3.3 WHEELS



with black centre cap
Tyres:
195/65 R15 on X 650 versions
205/60 R16 on X 1000 / 950 versions



15 inch Twin' wheel covers Tyres: 195/65 R15 on Enterprise 650 versions



16 inch 'Twirl' wheel covers Tyres: 205/60 R16 on Enterprise 1000 / 950 versions



16 inch 'Starlit' alloy wheels
Tyres:
205/60 R16 on
Driver versions
Optional on Enterprise versions

|  |   |                |           | PANE         | LVAN         |                 |
|--|---|----------------|-----------|--------------|--------------|-----------------|
| OPTIONS  | NOTES   | OPTION<br>CODE | ×         | WORKER       | ENTERPRISE   | DRIVER          |
| TECHNICIO CON CENTEDTAINIAFAIT   |   |                | AL        | L PRICES ARE | SUBJECT TO V | 'AT             |
| TECHNOLOGY & ENTERTAINMENT   |   | T              |           | T            | T            |                 |
| 8" Colour touchscreen with Citroën Connect DAB radio, MirrorScreen, Bluetooth® handsfree, USB socket and aux-in jack |   | WL02           | £300.00   | £300.00      | •            | -               |
| 8" Colour touchscreen with Citroën Connect Navigation & DAB radio, MirrorScreen, Bluetooth® handsfree, USB           |   |                |           |              |              |                 |
| socket and auxin jack  |   | WL2K           | £700.00   | £700.00      | £400.00      | •               |
| Wireless Smartphone charging   | Qi standard compatible  | E301           | £100.00   | £100.00      | £100.00      | £100.00         |
| COMFORT & CONVENIENCE  | '   |                |           |              |              |                 |
| Air conditioning   |   | REO1           | £600.00   | £600.00      | •            | •               |
| Automatic dual zone air conditioning   |   | RE07           | -         | -            | £390.00      | £200.00         |
| Rear parking sensors   |   | UB01           | £200.00   | £200.00      | •            | -               |
| Front and rear parking sensors   |   | UB03           | £400.00   | £400.00      | £200.00      | •               |
| Flankguard: Blind Spot Monitoring System with side, front and rear parking sensors                                   |   | AO01           | -         | -            | -            | £125.00         |
| Rear view camera with rear parking sensors   | Includes WL02 on Worker versions                              | UB09           | -         | £650.00      | £150.00      | -               |
| Rear view camera with front and rear parking sensors   | Includes WL02 on Worker versions                              | UB07           | -         | £850.00      | £350.00      | -               |
| Surround Rear Vision: Front and rear parking sensors with passenger side and rear cameras providing tri-function     | Incompatible with PB04, AO01, UB01, UB03, UB07 and UB09       | N201           | _         | _            | £500.00      |                 |
| visibility via a 5" screen   | incompaniole with FBO4, ACC1, CBC1, CBC3, CBC7 and CBC7       | 14201          |           |              | £300.00      |                 |
| Surround Rear Vision with Blind Spot Monitoring: Front and rear parking sensors with passenger side and rear         | Incompatible with PB04, AO01, UB01, UB03, UB07, UB09 and N201 | J5CA           | £1.075.00 | £975.00      | £625.00      | £125.00         |
| cameras providing visibility via a 5" screen   |   |                | ,         |              |              | (Use AOO1 code) |
| SEATING  |   |                |           | T            | T            |                 |
| 6 way adjustable drivers seat: Includes lumbar adjustment and under seat storage                                     |   | IT02           | £70.00    | •            | •            | •               |
| EXTENSO® modular folding passenger bench seat with pivoting writing table, storage under central seat, load          |   | ME08           | £560.00   | •            | •            | •               |
| through hatch in bulkhead and load protection cover compliant with ISO27956  SAFETY & SECURITY                       |   |                |           |              |              |                 |
| Alarm  |   | AB13           | £150.00   | £150.00      | •            | •               |
| Cruise control with programmable speed limiter   |   | ZV77           | £150.00   | £150.00      | •            | •               |
| Automatic electronic parking brake   |   | FH05           | £150.00   | £130.00      | •            | •               |
| Front passenger's airbag   | Incompatible with NF11, NF12                                  | NN01           | £120.00   | £120.00      | £120.00      | £120.00         |
| Front lateral and passenger airbags  | Includes NN01   | NF11           | £120.00   | £120.00      | £390.00      | £390.00         |
| Curtain, front lateral and passenger airbags   | Includes NN01 / NF11  | NF12           | £490.00   | £490.00      | £490.00      | £490.00         |
| Colour head-up display   |   | YB01           | -         | -            | £300.00      | £300.00         |
| Safety Pack: Active Lane Departure Warning, Speed Limit Recognition and Recommendation, Active Safety Brake          |   |                |           |              |              |                 |
| and Distance Alert System  |   | ZV78           | £760.00   | £760.00      | £760.00      | £760.00         |
| Safety Pack Plus: Smart Beam Headlights, Driver Attention Assist and Extended Traffic Sign Recognition and           | LILL NDOO WALL IS   | 7) /70         |           | 04.000.00    | 04 000 00    | 0000 00         |
| Recommendation in addition to Safety Pack (ZV78) equipment   | Includes NB08 on Worker and Enterprise versions               | ZV79           | -         | £1,080.00    | £1,080.00    | £890.00         |
| Drive Assist Pack: Adaptive Cruise Control in addition to Safety Pack Plus (ZV79) equipment. EAT8 versions include   | Only available with BlueHDi 130 engine                        | ZV80           |           | _            | £1,330.00    | £1,140.00       |
| Stop function  | ony dvalacie with bluer lor 150 engine                        | 2400           |           |              | 21,330.00    | 21,140.00       |

|  |   |                |                 | PANE         | LVAN        |         |
|--|---|----------------|-----------------|--------------|-------------|---------|
| OPTIONS  | NOTES   | OPTION<br>CODE | ×               | WORKER       | ENTERPRISE  | DRIVER  |
| LIGHTING & VISIBILITY  |   |                |                 |              | <u> </u>    |         |
| Visibilty Pack: Automatic windscreen wipers, Magic Wash® and integrated steering wheel controls  | Cannot be ordered with YD01 and / or RE07. Standard on EAT8 versions                            | NB08           | -               | £190.00      | £190.00     | •       |
| DOORS & WINDOWS  |   |                |                 |              |             |         |
| Glazed asymmetric rear doors, opening to 180 degrees. Window in larger door is heated and includes a windscreen wiper                                      | Rear view mirror is only supplied when PX35 is ordered as well. Incompatible with J5CA and N201 | PB04           | £160.00         | £160.00      | £160.00     | -       |
| Offside sliding side loading door  | Standard on XL versions   | PC19           | £220.00         | £220.00      | £220.00     | £220.00 |
| Keyless entry and start  | Includes NN01 and NB08  | YD01           | -               | £500.00      | £500.00     | £250.00 |
| LOAD CARRYING  |   |                |                 |              |             |         |
| Glazed window in full bulkhead   |   | PX35           | £50.00          | £50.00       | £50.00      | £50.00  |
| Hard plastic floor protection in load area   |   | GB23           | 00.003          | £60.00       | •           | •       |
| 9mm Coated wood flooring   | In lieu of floor protection (GB23) on Enterprise and Driver versions                            | GB33           | £340.00         | £340.00      | £280.00     | £280.00 |
| Loading Pack: LED lighting to load area with mid-height load securing rings, 12v and 220v power socket   |   | ES08           | £200.00         | •            | £200.00     | £200.00 |
| Overload indicator   |   | L901           | £240.00         | •            | £240.00     | £240.00 |
| WHEELS, TYRES & DRIVING CHARACTERISTICS  |   |                |                 |              |             |         |
| Tyre pressure monitor  |   | UE05           | £50.00          | •            | •           | •       |
| Worksite Pack: Grip Control with Hill Descent Assist, Michelin Latitude Tour Mud and Snow tyres, increased ground clearance and underbody protection plate | Removes full wheel covers on Enterprise versions  | GA03           | -               | •            | £750.00     | -       |
| 16" 'Starlit' Alloy wheels   |   | DZSC           | -               | -            | £550.00     | •       |
| EXTERIOR STYLE   |   |                |                 |              | <u>'</u>    |         |
| Look Pack: body colour rear bumper, side rubbing strips, exterior door handles and door mirrors  |   | ED17           | -               | -            | £270.00     | •       |
| Metallic Paint   |   |                | £350.00         | £350.00      | £350.00     | £350.00 |
| Red / Black Paint  |   |                | £200.00         | £200.00      | £200.00     | £200.00 |
| TOWING   |   |                | •               |              | •           |         |
| Tow bar with standard tow ball, 13 pin connector and trailer stability control   |   | AQ03           | £390.00         | £390.00      | £390.00     | £390.00 |
| Tow bar with mixed hook, 13 pin connector and trailer stability control  |   | AQ10           | £440.00         | £440.00      | £440.00     | £440.00 |
| CONVERTER EQUIPMENT  |   |                |                 |              |             |         |
| Upgraded battery and alternator with Conversion interface box  |   | BQ01           | £90.00          | £90.00       | £90.00      | £90.00  |
|  |   | • Standard     | - Not available | e ALL PRICES | ARE SUBJECT | TO VAT  |

|   |              | PANE         | LVAN         |              |
|---|--------------|--------------|--------------|--------------|
| EQUIPMENT   | ×            | WORKER       | ENTERPRISE   | DRIVER       |
| TECHNOLOGY & ENTERTAINMENT  |              |              |              |              |
| DAB Radio with Bluetooth® handsfree, USB socket and aux-in jack   | •            | •            | -            | -            |
| 8" Colour touchscreen with Citroën Connect DAB radio, MirrorScreen, Bluetooth® handsfree, USB socket and aux-in jack              | 0            | 0            | •            | -            |
| 8" Colour touchscreen with Citroën Connect Navigation & DAB radio, MirrorScreen, Bluetooth® handsfree, USB socket and aux-in jack | 0            | 0            | 0            | •            |
| Citroën Connect Box with Emergency & Assistance system  | •            | •            | •            | •            |
| COMFORT & CONVENIENCE   |              |              |              |              |
| Air conditioning  | 0            | 0            | •            | •            |
| Electric power assisted steering with height and reach adjustable steering wheel  | •            | •            | •            | •            |
| Electric front windows with one-touch operation   | -            | •            | •            | •            |
| Rear parking sensors  | 0            | 0            | •            | •            |
| Surround Rear Vision: Front and rear parking sensors with side and rear cameras visible via a 5" screen                           | -            | 0            | 0            | •            |
| SAFETY & SECURITY   |              |              |              |              |
| Remote central locking with deadlocking. Selective cab and load area locking via 3-button plip remote control key                 | •            | •            | •            | •            |
| Dashboard mounted central locking push button and auto locking above 7mph   | •            | •            | •            | •            |
| Perimetric and volumetric, Thatcham category 1 approved alarm with tilt sensor  | 0            | 0            | •            | •            |
| Automatic electronic parking brake  | 0            | •            | •            | •            |
| Electronic Stablility Control and ABS with Hill Start Assist, EBA and EBFD  | •            | •            | •            | •            |
| Automatic activation of hazard warning lights on major deceleration   | •            | •            | •            | •            |
| Driver's airbag   | •            | •            | •            | •            |
| Rolling code transponder immobiliser (Thatcham approved)  | •            | •            | •            | •            |
| Visible VIN at base of windscreen   | •            | •            | •            | •            |
| Loackable fuel cap  | •            | •            | •            | •            |
| Cruise control with programmable speed limiter  | 0            | 0            | •            | •            |
| LIGHTING & VISIBILITY   |              |              |              |              |
| Two-speed and intermittent front wipers   | •            | •            | •            | -            |
| Visibilty Pack: Automatic windscreen wipers, Magic Wash® and integrated steering wheel controls                                   | -            | 0            | 0            | •            |
| Height adjustable halogen headlights with automatic illumination and integrated daytime running lights (DRLs)                     | •            | •            | •            | •            |
| Front fog lights with cornering function  | -            | •            | •            | •            |
| High level third brake light  | •            | •            | •            | •            |
| Electrically adjustable door mirrors  | •            | •            | •            | •            |
| Manually folding door mirrors   | •            | •            | -            | -            |
| Electrically folding door mirrors with temperature sensor   | -            | -            | •            | •            |
| Acoustic laminated windscreen with sound insulating front windows   | -            | -            | -            | •            |
| DOORS & WINDOWS   |              |              |              |              |
| Nearside side sliding door  | •            | •            | •            | •            |
| Offside side sliding door   | 0            | 0            | 0            | 0            |
| Twin sliding side doors   | •<br>XL only | •<br>XL only | •<br>XL only | •<br>XL only |
| Unglazed asymmetric rear doors, opening to 180 degrees  | •            | •            | •            | •            |
| ,   |              |              |              |              |

| 5 way adjustable driven seat: Includes lumbar adjustment and under seat storage 5 mg/g passenger seat 5 mg/g p |  |   | PANE   | LVAN       |        |
|--|--|---|--------|------------|--------|
| 5 way adjustable driven seat: Includes lumbar adjustment and under seat storage 5 mg/g passenger seat 5 mg/g p | EQUIPMENT  | × | WORKER | ENTERPRISE | DRIVER |
| Single passenger seat  CENTENSO' modular folding passenger bench seat with pivoting writing table, storage under central seat, load through hatch in bulkhead and load protection cover compliant with scale of the Carbon CARRYING  NIENORE ATURES, STORAGE & LOAD CARRYING  We can be storage to make the control with 1-15 brothe bolders  Lough holders for divers and passenger on either side of the dashboard  Lough holders for divers and passenger one either side of the dashboard  Lough holders for divers and passenger one either side of the dashboard  Lough holders for divers and passenger one either side of the dashboard  Lough holders for divers and passenger one either side of the dashboard  Lough holders for diversing to compentment. Large enough to accommodate a 15° leptop or A4 format files  Lough Lough Lough Carbon  | SEATING  |   |        |            |        |
| EXTENSO* modular folding passenger bench seat with pivoting writing table, storage under central seat, load through hatch in bulkhead and load protection cover compliant with Society 100 pt. | 6 way adjustable drivers seat: Includes lumbar adjustment and under seat storage   | 0 | •      | •          | •      |
| SO27956  | Single passenger seat  | • | -      | -          | -      |
| No   No   No   No   No   No   No   No  | EXTENSO® modular folding passenger bench seat with pivoting writing table, storage under central seat, load through hatch in bulkhead and load protection cover compliant with | 0 |        |            |        |
| Overhead storage shell in cabin Front door pockets with 1.15 bottle holders Loy holders for driver and passenger on either side of the dashboard Loy holders for driver and passenger on either side of the dashboard Loy holders for driver and passenger on either side of the dashboard Loy which the storage compartment. Large enough to accommodate a 15' laptop or A4 format files Loy of the storage compartment. Large enough to accommodate a 15' laptop or A4 format files Loy which the storage of the st | ISO27956   |   | _      | •          |        |
| Front door pockets with 1.5l bottle holders  Lup holders for driver and passenger on either side of the dashboard  Lup holders for driver and passenger on either side of the dashboard  Lup holders for driver and passenger on either side of the dashboard  Lav dis socket in dashboard  Lav dis socket in dashboard  Lav dis socket in dashboard  Lub blikhead compliant with ISD27956  Lub dishead compliant with ISD2795 | INTERIOR FEATURES, STORAGE & LOAD CARRYING   |   |        |            |        |
| Cup holders for driver and passenger on either side of the dashboard  (a) (b) (c) (c) (c) (c) (c) (c) (c) (c) (c) (c   | Overhead storage shelf in cabin  | • | •      | •          | •      |
| TopBax storage compartment. Large enough to accommodate a 15" laptop or A4 format files  |  | • | •      | •          | •      |
| 12 volt socket in dashboard  | Cup holders for driver and passenger on either side of the dashboard   | • | •      | •          | •      |
| Hard plastic floor protection in cabin Full bulkhead compliant with ISO27956  6  | TopBox storage compartment. Large enough to accommodate a 15" laptop or A4 format files  | • | •      | •          | •      |
| Full bulkhead compliant with ISO27956  6 floormounted load securing rings 6 floormounted load securing rings 6 floormounted load securing rings 6 loading Pack: Enhanced LED lighting and 12v socket in the load area. 4 mid-height load securing rings and 220v socket 6 0 0 0 0 0 0 0 0 0 0 0 0 0 0 0 0 0 0 0  | 12 volt socket in dashboard  | • | •      | •          | •      |
| 6 floor-mounted load securing rings  I and plastic floor protection in load area  O O O O O O O O O O O O O O O O O O O  | Hard plastic floor protection in cabin   | • | •      | •          | •      |
| Hard plastic floor protection in load area Loading Pack: Enhanced LED lighting and 12v socket in the load area. 4 mid-height load securing rings and 220v socket  vertical indicator  where LS, TYRES & EXTERIOR STYLE  Tyre pressure monitor  15 inch steel wheels with black centre cap (650kg versions) 15 inch steel wheels with black centre cap (950kg and 1000kg versions) 15 inch steel wheels with Twiri wheel cover (650kg versions) 15 inch steel wheels with Twiri wheel cover (650kg versions) 16 inch steel wheels with Twiri wheel cover (950kg and 1000kg versions) 16 inch steel wheels with Twiri wheel cover (950kg and 1000kg versions) 16 inch steel wheels with Twiri wheel cover (950kg and 1000kg versions) 16 inch Steal wheels with Twiri wheel cover (950kg and 1000kg versions) 16 inch Steal wheels with Twiri wheel cover (950kg and 1000kg versions) 16 inch Steal wheels with Twiri wheel cover (950kg and 1000kg versions) 16 inch Steal wheels with Twiri wheel cover (950kg and 1000kg versions) 16 inch Steal wheels with Twiri wheel cover (950kg and 1000kg versions) 16 inch Steal wheels with Twiri wheel cover (950kg and 1000kg versions) 16 inch Steal wheels with Twiri wheel cover (950kg and 1000kg versions) 16 inch Steal wheels with Twiri wheel cover (950kg and 1000kg versions) 16 inch Steal wheels with Twiri wheel cover (950kg and 1000kg versions) 16 inch Steal wheels with Twiri wheel cover (950kg and 1000kg versions) 16 inch Steal wheels with Twiri wheel cover (950kg and 1000kg versions) 16 inch Steal wheels with Twiri wheel cover (950kg and 1000kg versions) 16 inch Steal wheels with Twiri wheel cover (950kg and 1000kg versions) 16 inch Steal wheels with Twiri wheel cover (950kg and 1000kg versions) 16 inch Steal wheels with Twiri wheel cover (950kg and 1000kg versions) 16 inch Steal wheels with Twiri wheels with Twiri wheels with Twiri wheels cover (950kg and 1000kg versions) 16 inch Steal wheels with Twiri wheels with Twiri wheels cover (950kg and 1000kg versions) 16 inch Steal wheels with Twiri wheels cover (950kg and 10 | Full bulkhead compliant with ISO27956  | • | •      | •          | •      |
| Loading Pack: Enhanced LED lighting and 12v socket in the load area. 4 mid-height load securing rings and 220v socket  Overload Indicator  WHEELS, TYRES & EXTERIOR STYLE  Tyre pressure monitor  15 inch steel wheels with black centre cap (650kg versions)  16 inch steel wheels with Twin' wheel cover (650kg versions)  16 inch steel wheels with Twin' wheel cover (650kg versions)  16 inch steel wheels with Twin' wheel cover (950kg and 1000kg versions)  16 inch steel wheels with Twin' wheel cover (950kg and 1000kg versions)  16 inch steel wheels with Twin' wheel cover (950kg and 1000kg versions)  16 inch Startit' alloy wheels  16 inch Startit' alloy wheels  17 inch Startit' alloy wheels  18 inch Startit' alloy wheels  19 inch Startit' alloy wheels  19 inch Startit' alloy wheels  20 inch Startit' alloy wheels  21 inch Startit' alloy wheels  22 inch Startit' alloy wheels  23 inch Startit' alloy wheels  24 inch Startit' alloy wheels  25 inch Startit' alloy wheels  25 inch Startit' alloy wheels  26 inch Startit' alloy wheels  27 inch Startit' alloy wheels  28 inch Startit' alloy wheels  29 inch Startit' alloy wheels  20 inch Startit' alloy wheels  21 inch Startit' alloy wheels  22 inch Startit' alloy wheels  23 inch Startit' alloy wheels  25 inch Startit' alloy wheels  26 inch Startit' alloy wheels  27 inch Startit' alloy wheels  28 inch Startit' alloy wheels  29 inch Startit' alloy wheels  20 inch Startit' alloy | 6 floor-mounted load securing rings  | • | •      | •          | •      |
| Overload Indicator  WHEELS, TYRES & EXTERIOR STYLE  Tyre pressure monitor  O   | Hard plastic floor protection in load area   | 0 | 0      | •          | •      |
| WHEELS, TYRES & EXTERIOR STYLE  Tyre pressure monitor  15 inch steed wheels with black centre cap (650kg versions) 15 inch steed wheels with black centre cap (950kg and 1000kg versions) 15 inch steed wheels with black centre cap (950kg and 1000kg versions) 15 inch steed wheels with "Twin" wheel cover (650kg versions) 16 inch steel wheels with "Twin" wheel cover (950kg and 1000kg versions) 16 inch steel wheels with "Twin" wheel cover (950kg and 1000kg versions) 16 inch steel wheels with "Twin" wheel cover (950kg and 1000kg versions) 16 inch Starlit' alloy wheels 17 Ill size steel spare wheel 18 Inch "Starlit' alloy wheels 19 Inch Starlit' alloy wheels 19 Inch Starlit' alloy wheels 10 Inch | Loading Pack: Enhanced LED lighting and 12v socket in the load area. 4 mid-height load securing rings and 220v socket  | 0 | •      | 0          | 0      |
| Tyre pressure monitor  15 inch steel wheels with black centre cap (650kg versions)  16 inch steel wheels with black centre cap (950kg and 1000kg versions)  15 inch steel wheels with Twin' wheel cover (650kg versions)  16 inch steel wheels with Twin' wheel cover (950kg and 1000kg versions)  16 inch steel wheels with 'Twin' wheel cover (950kg and 1000kg versions)  16 inch 'steel wheels with 'Twin' wheel cover (950kg and 1000kg versions)  16 inch 'sterlit' alloy wheels  16 inch 'starlit' alloy wheels  17 inch steel wheels with 'Twin' wheel cover (950kg and 1000kg versions)  18 inch 'starlit' alloy wheels  19 inch 'starlit' alloy wheels  20 inch 'starlit' alloy wheels  21 inch 'starlit' alloy wheels  22 inch 'starlit' alloy wheels  23 inch 'starlit' alloy wheels  24 inch 'starlit' alloy wheels  25 inch 'starlit' alloy wheels  25 inch 'starlit' alloy wheels  26 inch 'starlit' alloy wheels  27 inch 'starlit' alloy wheels  28 inch 'starlit' alloy wheels  29 inch 'starlit' alloy wheels  20 inch 'starlit' alloy wheels  21 inch 'starlit' alloy wheels  22 inch 'starlit' alloy wheels  23 inch 'starlit' alloy wheels  24 inch 'starlit' alloy wheels  25 inch 'starlit' alloy wheels  26 inch 'starlit' alloy wheels  27 inch 'starlit' alloy wheels  28 inch 'starlit' alloy wheels  29 inch 'starlit' alloy wheels  20 inch 'starlit' alloy whee | Overload Indicator   | 0 | •      | 0          | 0      |
| 15 inch steel wheels with black centre cap (650kg versions) 16 inch steel wheels with black centre cap (950kg and 1000kg versions) 15 inch steel wheels with Twin' wheel cover (650kg versions) 16 inch steel wheels with Twin' wheel cover (950kg and 1000kg versions) 16 inch steel wheels with Twin' wheel cover (950kg and 1000kg versions) 16 inch steel wheels with Twin' wheel cover (950kg and 1000kg versions) 16 inch steel wheels with Twin' wheel cover (950kg and 1000kg versions) 16 inch Starlit's alloy wheels 16 inch Starlit's alloy wheels 16 inch Starlit's alloy wheels 17 inch steel wheels with Twin' wheel cover (950kg and 1000kg versions) 18 inch steel wheels with Twin' wheel cover (950kg and 1000kg versions) 19 inch steel wheels with Twin' wheel cover (950kg and 1000kg versions) 10 inch steel wheels with Twin' wheel cover (950kg and 1000kg versions) 10 inch steel wheels with Twin' wheel cover (950kg and 1000kg versions) 10 inch steel wheels with Twin' wheel cover (950kg and 1000kg versions) 10 inch steel wheels with Twin' wheel cover (950kg and 1000kg versions) 10 inch steel wheels with Twin' wheel cover (950kg and 1000kg versions) 10 inch steel wheels with Twin' wheel cover (950kg and 1000kg versions) 10 inch steel wheels with Twin' wheel cover (950kg and 1000kg versions) 10 inch steel wheels with Twin' wheel cover (950kg and 1000kg versions) 10 inch steel wheels with Twin' wheel cover (950kg and 1000kg versions) 10 inch steel wheels with Twin' wheel cover (950kg and 1000kg versions) 10 inch steel wheels with Twin' wheel cover (950kg and 1000kg versions) 10 inch steel wheels with Twin' wheel cover (950kg and 1000kg versions) 10 inch steel wheels with Twin' wheel cover (950kg and 1000kg versions) 10 inch steel wheels with Twin' wheel cover (950kg and 1000kg versions) 10 inch steel wheels with Twin' wheel cover (950kg and 1000kg versions) 10 inch steel wheels with Twin' wheel cover (950kg and 1000kg versions) 10 inch steel wheels with Twin' wheel cover (950kg and 1000kg versions) 10 inch steel wheels with Twin' w | WHEELS, TYRES & EXTERIOR STYLE   |   |        |            |        |
| 16 inch steel wheels with black centre cap (950kg and 1000kg versions)  15 inch steel wheels with 'Twin' wheel cover (650kg versions)  16 inch steel wheels with 'Twin' wheel cover (950kg and 1000kg versions)  16 inch 'Starlit' alloy wheels  17 inch 'Starlit' alloy wheels  18 inch 'Starlit' alloy wheels  19 inch 'Starlit' alloy wheels  10 inch 'Starlit' alloy wheels  10 inch 'Starlit' alloy wheels  11 inch 'Starlit' alloy wheels  12 inch 'Starlit' alloy wheels  13 inch 'Starlit' alloy wheels  14 inch 'Starlit' alloy wheels  15 inch steel wheels with 'Twin' wheel cover (950kg and 1000kg versions)  16 inch 'Starlit' alloy wheels  17 inch 'Starlit' alloy wheels  18 inch 'Starlit' alloy wheels  19 inch 'Starlit' alloy wheels  10 inch 'Starlit' alloy wheels  10 inch 'Starlit' alloy wheels  10 inch 'Starlit' alloy wheels  11 inch 'Starlit' alloy wheels  12 inch 'Starlit' alloy wheels  13 inch 'Starlit' alloy wheels  14 inch 'Starlit' alloy wheels  15 inch steel wheels with 'I'win' wheel cover (950kg and 1000kg versions)  16 inch 'Starlit' alloy wheels  16 inch 'Starlit' alloy wheels  17 inch 'Starlit' alloy wheels  18 inch 'Starlit' alloy wheels  19 inch 'Starlit' alloy wheels  10 inch 'Starlit' alloy  | Tyre pressure monitor  | 0 | •      | •          | •      |
| 15 inch steel wheels with 'Twin' wheel cover (650kg versions) 16 inch steel wheels with 'Twirl' wheel cover (950kg and 1000kg versions) 16 inch 'Starlit' alloy wheels Full size steel spare wheel  Worksite Pack: Grip Control with Hill Descent Assist, Michelin Latitude Tour Mud and Snow tyres, increased ground clearance and underbody protection plate  Side rubbing strips Look Pack: body colour rear bumper, side rubbing strips, exterior door handles and door mirrors  INSTRUMENTS  Rev counter with maintenance and gear efficiency (GEI) indicators  Multi-function on-board trip computer  Driver seatbelt unfastened warning   | 15 inch steel wheels with black centre cap (650kg versions)  | • | •      | -          | -      |
| 16 inch steel wheels with 'Twirl' wheel cover (950kg and 1000kg versions)  | 16 inch steel wheels with black centre cap (950kg and 1000kg versions)   | • | •      | -          | -      |
| 16 inch 'Starlit' alloy wheels Full size steel spare wheel  Full size steel spare wheel  Worksite Pack: Grip Control with Hill Descent Assist, Michelin Latitude Tour Mud and Snow tyres, increased ground clearance and underbody protection plate  -   | 15 inch steel wheels with 'Twin' wheel cover (650kg versions)  | - | -      | •          | -      |
| Full size steel spare wheel  Worksite Pack: Grip Control with Hill Descent Assist, Michelin Latitude Tour Mud and Snow tyres, increased ground clearance and underbody protection plate  -   | 16 inch steel wheels with 'Twirl' wheel cover (950kg and 1000kg versions)  | - | -      | •          | -      |
| Worksite Pack: Grip Control with Hill Descent Assist, Michelin Latitude Tour Mud and Snow tyres, increased ground clearance and underbody protection plate  -  | 16 inch 'Starlit' alloy wheels   | - | -      | 0          | •      |
| Side rubbing strips  Look Pack: body colour rear bumper, side rubbing strips, exterior door handles and door mirrors  INSTRUMENTS  Rev counter with maintenance and gear efficiency (GEI) indicators  Multi-function on-board trip computer  Driver seatbelt unfastened warning  | Full size steel spare wheel  | • | •      | •          | •      |
| Look Pack: body colour rear bumper, side rubbing strips, exterior door handles and door mirrors  INSTRUMENTS  Rev counter with maintenance and gear efficiency (GEI) indicators  Multi-function on-board trip computer  Driver seatbelt unfastened warning   | Worksite Pack: Grip Control with Hill Descent Assist, Michelin Latitude Tour Mud and Snow tyres, increased ground clearance and underbody protection plate                     | - | •      | 0          | -      |
| INSTRUMENTS  Rev counter with maintenance and gear efficiency (GEI) indicators  Multi-function on-board trip computer  Driver seatbelt unfastened warning  | Side rubbing strips  | • | •      | •          | •      |
| Rev counter with maintenance and gear efficiency (GEI) indicators  Multi-function on-board trip computer  Driver seatbelt unfastened warning   | Look Pack: body colour rear bumper, side rubbing strips, exterior door handles and door mirrors  | - | -      | 0          | •      |
| Multi-function on-board trip computer  Driver seatbelt unfastened warning  | INSTRUMENTS  |   |        |            |        |
| Driver seatbelt unfastened warning   | Rev counter with maintenance and gear efficiency (GEI) indicators  | • | •      | •          | •      |
|  | Multi-function on-board trip computer  | • | •      | •          | •      |
| Door opening warning and audible lights-on warning   | Driver seatbelt unfastened warning   | • | •      | •          | •      |
|  | Door opening warning and audible lights-on warning   | • | •      | •          | •      |

Standard O Cost option - Not available

| VERSIONS                               |               | BlueHDi 75             |                  | BlueHDi 100 S&S |   |                          |                        | BlueHDi    | 130 S&S             | BlueHDi 130 S&S           |                            |            |
|--|---------------|------------------------|------------------|-----------------|---|--------------------------|------------------------|------------|---------------------|---------------------------|----------------------------|------------|
|  |               | Van                    |                  | Van Van         |   |                          | Van                    | Van        | Van                 | Van                       |                            |            |
|  | M             |                        |                  | M XL            |   |                          | М                      | XL         | М                   | XL                        |                            |            |
|  | X             |                        |                  |                 |   | Х                        |                        |            |                     |                           |                            |            |
|  |               | Worker                 |                  | Worker          |   |                          | Worker                 |            |                     |                           |                            |            |
|  |               |                        | Enterprise       |                 | Enterprise / Driver                         |                          |                        | Enterprise | Enterprise / Driver | Enterprise / Driver       | Enterprise / Driver        | Driver     |
| ENGINE                                 |               |                        |                  |                 |   |                          |                        |            |                     |                           |                            |            |
| Capacity (cc)                          |               | 1560                   |                  |                 |   | 1560                     |                        |            |                     | 14                        | 199                        |            |
| Cylinders / Valves                     |               | 4 / 16                 |                  |                 |   | 4/8                      |                        |            |                     | 4 /                       | 16                         |            |
| Max power CEE (kW (hp)/rpm)            |               | 55 (75) / 3500         |                  |                 |   | 73 (99) / 3750           |                        |            |                     | 96 (131                   | ) / 3750                   |            |
| Max torque CEE (Nm (lb/ft)/rpm)        |               | 230 (170) / 1750       |                  |                 |   | 254 (187) / 1750         |                        |            |                     | 300 (22                   | 1) / 1750                  |            |
| Bore and stroke (mm)                   |               | 75 x 88.3              |                  |                 |   | 75 x 88.3                |                        |            |                     | 75 x                      | 84.8                       |            |
| Fuel system                            | Diesel - High | pressure turbo-charged | direct injection |                 | Diesel - High                               | pressure turbo-charged   | direct injection       |            | С                   | iesel - High pressure tur | bo-charged direct injectio | n          |
| Euro status                            |               | Euro 6.1               |                  |                 |   | Euro 6.1                 |                        |            |                     | Euro                      | 6.2                        |            |
| Stop & Start system                    |               | -                      |                  |                 |   | •                        |                        |            |                     |                           | •                          |            |
| TRANSMISSION                           |               |                        |                  |                 |   |                          |                        |            |                     |                           |                            |            |
| Gearbox                                |               | Manual                 |                  |                 |   | Manual                   |                        |            | Mai                 | nual                      | Auto                       | matic      |
| Number of gears                        |               | 5                      |                  |                 |   | 5                        |                        |            |                     | 5                         |                            | 3          |
| Driven wheels                          |               |                        |                  |                 |   | Fr                       | ront                   |            | 1                   |                           | l.                         |            |
| PERFORMANCE (All figures driver alone) |               |                        |                  |                 |   |                          |                        |            |                     |                           |                            |            |
| Max speed (mph)                        | 94            | 92                     | 94               | 101             | 103   | 103                      | 101                    | 103        | 1                   | 15                        | 1                          | 14         |
| 0-62mph (secs)                         | 15.7          | 16.5                   | 15.9             | 12.8            | 12.5  | 12.6                     | 13.0                   | 12.8       | 10.0                | 10.1                      | 10.7                       | 10.9       |
| Standing to 1000m (secs)               | 37.1          | 37.7                   | 37.3             | 34.8            | 34.6  | 34.6                     | 35.0                   | 34.8       | 31.9                | 32.1                      | 32.5                       | 32.6       |
| ECONOMY MPG (Litres/100km)             |               |                        |                  |                 |   |                          |                        |            |                     |                           |                            |            |
| Urban cycle                            |               | 57.6 (4.9)             |                  | 60.1 (4.6)      | 61.4 (4.6)                                  | 61.4 (4.6)               | 57.6 (4.9)             | 61.4 (4.6) | 57.6                | (4.9)                     | 62.8 (4.5)                 | 62.8 (4.5) |
| Extra urban                            | 68.9 (4.1)    |                        |                  | 70.6 (4.0)      | 70.6 (4.0)                                  | 68.9 (4.1)               | 65.7 (4.3)             | 68.9 (4.1) | 68.9                | (4.1)                     | 68.9 (4.1)                 | 67.3 (4.2) |
| Combined                               | 64.2 (4.4)    |                        | 65.7 (4.3)       | 67.3 (4.2)      | 65.7 (4.3)                                  | 61.4 (4.6)               | 65.7 (4.3)             | 64.2       | (4.4)               | 65.7 (4.3)                | 65.7 (4.3)                 |            |
| CO <sub>2</sub> EMISSIONS (g/km)       |               | 114                    |                  | 111             | 109   | 112                      | 119                    | 112        | 1                   | 16                        | 113                        | 113        |
| WEIGHTS (kg) with 3 seats / 2 seats    |               |                        |                  |                 |   |                          |                        |            |                     |                           |                            |            |
| Gross Vehicle Weight (GVW)             | 1970          | 2350                   | 2000             | 2370            | 2370  | 2350                     | 2370                   | 2370       | 2390                | 2400                      | 2380                       | 2370       |
| Kerb weight (1)                        | 1303          | 1320                   | 1319             | 1320            | 1320  | 1395                     | 1430                   | 1416       | 1389                | 1430                      | 1380                       | 1430       |
| Mass in service                        | 1500          | 1510                   | 1515             | 1510            | 1512  | 1566                     | 1596                   | 1586       | 1576                | 1602                      | 1566                       | 1602       |
| Maximum Indicative Payload (2)         | 667           | 1030                   | 681              | 1050            | 1050  | 955                      | 940                    | 954        | 1001                | 970                       | 1000                       | 940        |
| Max plated front axle (3)              | 1110          | 1200                   | 1110             | 1200            | 1200  | 1200                     | 1200                   | 1200       | 1200                | 1200                      | 1200                       | 1200       |
| Max plated rear axle (3)               | 1075          | 1400                   | 1075             | 1400            | 1400  | 1400                     | 1400                   | 1400       | 1400                | 1400                      | 1400                       | 1400       |
| Gross Train Weight (GTW)               | 2970          | 3100                   | 3000             | 3220            | 3220  | 3200                     | 3220                   | 3220       | 3590                | 3600                      | 3380                       | 3370       |
| Maximum braked towing weight (4)       | 1000          | 750                    | 1000             | 1000            | 1000  | 950                      | 950                    | 950        | 1200                | 1200                      | 1000                       | 1000       |
| Maximum unbraked towing weight         | 680           | 690                    | 690              | 690             | 690   | 730                      | 750                    | 740        | 730                 | 750                       | 720                        | 750        |
| Maximum towball weight                 |               | 74                     |                  |                 | 74 74                                       |                          |                        |            |                     | 7                         | 4                          |            |
| BRAKES Front/Rear                      |               |                        |                  |                 | 283   | 3mm Ventilated front dis | scs / 268mm Solid rear | liscs      |                     |                           |                            |            |
| TURNING CIRCLE between kerbs (m)       | 10.82         | 10.85                  | 10.82            | 10.85           | 10.82                                       |                          | 11.43                  |            | 10.82               | 11.43                     | 10.82                      | 11.43      |
| Tyres                                  | 195/65 R15    | 215/65 R16             | 195/65 R15       | 215/65 R16      | 215/65 R16 205/60 R16 215/65 R16 205/60 R16 |                          |                        | 205/60 R16 | 205/6               | 205/60 R16                |                            | 60 R16     |
|  |               |                        |                  |                 |   |                          |                        |            |                     |                           |                            |            |
| FUEL TANK CAPACITY Litres (gallons)    |               |                        |                  |                 |   | 50                       | (11)                   |            |                     |                           |                            |            |

<sup>[1]</sup> Without driver. Kerb weight is calculated for a European base specification vehicle including oil, water, lubricants, tools, spare wheel and 90% full fuel tank. Weights may change with the addition of equipment.

<sup>[2]</sup> Maximum indicative payload is calculated as the difference between GVW and kerb weight. However, due to manufacturing tolerences and differences in the specification of UK vehicles, the mass in service figure provides a closer indication of the vehicle weight and therefore enables a more realistic payload to be calculated. An individual vehicle must be weighed to establish the exact kerb weight and payload applicable to that vehicle. It is the responsibility of the driver to ensure the vehicle is operated within the legal limits

<sup>(3)</sup> Within limits of GVW.

<sup>(4)</sup> Maximum recommended towing weight within limits of GTW.

| VERSIONS  | PANEL VAN   |             |  |  |  |
|---|-------------|-------------|--|--|--|
| VERSIONS  | M           | XL          |  |  |  |
|   |             |             |  |  |  |
| Exterior dimensions (mm)  |             | 1           |  |  |  |
| Wheelbase   | 2785        | 2975        |  |  |  |
| Overall length  | 4403        | 4753        |  |  |  |
| Overall height (Worker versions)  | 1840 (1860) | 1849 (1860) |  |  |  |
| Width (excluding door mirrors)  | 18          | 348         |  |  |  |
| Width (including door mirrors)  | 21          | 107         |  |  |  |
| Front overhang  | 8           | 92          |  |  |  |
| Rear overhang   | 726         | 886         |  |  |  |
|   |             |             |  |  |  |
| Interior dimensions (mm)  |             |             |  |  |  |
| Load length at floor (without EXTENSO® seat folded if applicable)       | 1817        | 2167        |  |  |  |
| Load length at floor (with EXTENSO® seat folded if applicable)          | 3090        | 3440        |  |  |  |
| Load width between wheel arches   | 1229        |             |  |  |  |
| Maximum load width  | 15          | 550         |  |  |  |
| Maximum load height   | 1236        | 1243        |  |  |  |
| Load volume m <sup>3</sup> (without EXTENSO® seat folded if applicable) | 3.3         | 3.8         |  |  |  |
| Load volume m <sup>3</sup> (with EXTENSO® seat folded if applicable)    | 3.9         | 4.4         |  |  |  |
| Rear sill load height min to max  | 548 - 586   | 571 - 610   |  |  |  |
| Dimensions of doors (mm)  |             |             |  |  |  |
| Minimum width of side sliding door                                      | 6           | <u>4</u> 1  |  |  |  |
| Maximum width of side sliding door                                      | 675         |             |  |  |  |
| Maximum load height of side sliding door                                | 1072        |             |  |  |  |
| Maximum width of rear opening 1241                                      |             |             |  |  |  |
| Load width at floor of rear opening 1241                                |             |             |  |  |  |
| Load width at top of rear opening                                       | 1087        |             |  |  |  |
| Maximum load height of rear opening                                     | 1196        |             |  |  |  |

#### MANUFACTURER'S RECOMMENDED RETAIL PRICE ON THE ROAD

|                                    | NEW BERLINGO VAN  |
|------------------------------------|-------------------|
|                                    | On the Road Costs |
| Delivery to Dealer & Number Plates | £562.50           |
| VAT                                | £112.50           |
| Vehicle Excise Duty                | £250.00           |
| First Registration Fee             | £55.00            |
| Total OTR costs                    | £980.00           |

VAT is calculated at 20 %

VAT is not applicable to cars sold in the Channel Islands

#### CITROËN 3 YEARS OF WARRANTY

All vehicles first registered in the UK and purchased from a UK Citroën Dealer benefit from a Citroën 2 - Year unlimited mileage manufacturer's warranty and a free optional additional 1 year of warranty provided by the Citroën Dealer Network in the UK. This additional warranty carries a mileage limit of 100,000 miles from first registration and is dependent upon the manufacturer's recommended servicing being carried out at the specified time or distance intervals. For full terms and conditions, please consult your Citroën Dealer in the UK.

#### CITROËN ASSISTANCE

In response to a free telephone call in the UK, Citroën Assistance brings rapid expert roadside assistance to you in an emergency. It comes free of charge for a full year, from date of vehicle registration, and operates 24 hours a day in all par of the UK and Europe. Services include nationwide recovery for both van and passengers, a home call service, replacement vehicle, hotel accommodation and vehicle storage if required. You can also purchase additional Citroën Assistance via your local Citroën Dealer at any time. Please note, Citroën Assistance only applies to incidents covered by the new vehicle warranty, and excludes non-vehicle faults, such as running out of fuel, mis-fuelling, loss of keys, lock-ins, road traffic accidents and punctures/wheel changes. Full details are available on request from Citroën UK via cuk contactcentre@citroen.com

#### CITROËN FINANCIAL SERVICES

Free2Move have a number of financial products designed to help you afford the Citroën of your choice. We can arrange a finance plan quicky and conveniently. What's more, it will be as suited to your needs as your new Citroën. Our finance plans combine all the know how of a company that has an extensive knowledge of the car market with a financial service you can trust. Tell your Citroën dealer what you want and let us do the rest. Just ask for a free, no obligation quote.

Written quotations are available on request from Citroën Financial Services, Quadrant House, Princess Way, Redhill RH1 1QA. Finance is subject to status. Over 18's only, a quarantee may be required.

#### FREE2MOVE CONNECT FLEET

All New Berlingo Vans are 'connected-ready' so that you can benefit from any of our connected services without the need for additional hardware. Free2Move Connect Fleet offer the following telematics packages to manage your fleet:

- Pack 1: Fleet Management £10 + VAT per vehicle per month
- Pack 2: Eco-driving £11 + VAT per vehicle per month
- Pack 3: Geolocation £12 + VAT per vehicle per month

Further details are available at www.free2move-lease.co.uk/our-services/connect-fleet

#### CITROËN SERVICING

Available up to one year from your vehicle's registration date, but before its first chargeable service, a Citroën Servicing package enables you to pay in advance for:

- '- Scheduled Servicing^
- '- Annual Service(s)^ for vehicles with a two year service plan
- '- Brake Fluid Replacement^

This package can be personalised depending on your needs, with options ranging from 12 to 60 months and 10,000 to 100,000 miles.

#### TERMS AND CONDITIONS

Every endeavour has been made to ensure that the information, details and descriptions set out in this literature are correct at the time of going to print. It is our policy to continually improve our vehicles in every way and we reserve the right modify our vehicles' price, specification (including colour), equipment, accessories and characteristics or to discontinue any model, without notice, at any time. To avoid any misunderstandings you are advised to check with your Citroën deak the specification (including colour), equipment accessories and equipment relating to any Citroën vehicle and the exact cost and availability prior to ordering. Where a feature is described as an option in this publication it should be assumed that it is at extra cost unless specifically stated otherwise.

Issued by Sales and Marketing, Citroën UK Ltd, Pinley House, 2 Sunbeam Way, Coventry CV3 1ND.











# **PURE VANS**

Telephone: 01633-212944 Email: sales@purevans.com

www.purevans.com